Why Ogden CSD? 2023-24 Annual Report





Table Of Contents

About Ogden CSD 3
Demographics4
Strategic Plan 5
Desired Daily Experiences 6
District Academics 7
District Athletics8
Fine Arts/Student Organizations 9
Financials 10
Contact Us11
Iowa Code Annual Report Indicators12



About Ogden CSD





OGDEN ELEMENTARY

AMY KRAUSE, PRINCIPAL

Ogden Elementary School serves students in Pre-K through 5th Grade that embraces growth, learning, and school culture. Through engaging curriculum, innovative teaching methods, and a supportive environment, our students flourish academically, socially, and emotionally. Ogden Elementary is committed to nurturing each student's potential and preparing them for future success, guided by our shared vision of academic excellence. Ogden Elementary is built with strong family partnerships, a dedicated staff, and unwavering support from the Ogden community.



OGDEN MIDDLE AND HIGH SCHOOL

MAURY RUBLE, PRINCIPAL

Ogden Middle/High School stands as a comprehensive 6-12 secondary school with a storied tradition of excellence in academics, athletics, and the arts. This institution boasts a strong bond with the local community and has recently undergone significant facility upgrades, enhancing the learning environment for all students. Furthermore, we celebrate an expanded array of course offerings that will fuel academic and personal growth for both middle and high school students, elevating their educational experience.



DISTRICT OFFICE

JOSHUA HEYER, SUPERINTENDENT

The Ogden Community School District serves students from Pre-K to 12th grade across Ogden, Beaver, Berkley, and the neighboring rural areas. As one of three school districts in Boone County, Ogden CSD significantly contributes to the local community's success. With a history spanning 150 years, the district blends tradition with modern opportunities for all students. Ogden CSD is committed to being a destination district, emphasizing student success in a safe, nurturing environment, and ensuring students have the character and competencies needed for tomorrow's opportunities.

Demographics



5 YEAR DISTRICT ENROLLMENT

Student Data (Fall 2019 - Fall 2023)						
	Enrollment (BEDS)	Enrollment (ALL)	Open Enrollment- IN	Open Enrollment- OUT		
Fall '19	719	NA	140	41		
Fall '20	729	815	141	45		
Fall '21	739	803	153	47		
Fall '22	758	803	176	40		
Fall '23	771	817	203	42		

^{*}All student data was taken from SRI and Certified Enrollment reporting



5 YEAR DISTRICT ETHNICITY

Student Ethnicity (Fall 2019 - Fall 2023)							
	White	Hispanic	Black	Asian	Pacific Islander	Native American	2+ Races
Fall '19	NA	NA	NA	NA	NA	NA	NA
Fall '20	95.7%	1.5%	0.6%	0.0%	0.0%	0.5%	1.7%
Fall '21	95.9%	1.4%	0.6%	0.0%	0.2%	0.3%	1.6%
Fall '22	96.0%	1.0%	0.7%	0.0%	0.2%	0.1%	2.0%
Fall '23	95.0%	2.1%	0.6%	0.0%	0.2%	0.0%	2.1%



TEACHING EXPERIENCE

Years of Teaching Experience (# of employees)							
	0-10 yrs. 11-20 yrs. 21-30 yrs. 30+ yrs. Average						
In Ogden	29	9	9	2	9.2 yrs.		
Overall 37 12 13 3 12.4 yrs.							



OTHER QUICK HITS



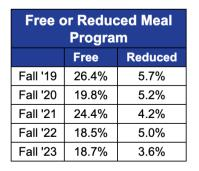
Total Employees= 112



90% Employee Retention

Master's Degree +15 15.8%









STRATEGIC PLAN



VISION

The Ogden Community School District is committed to being a destination district, emphasizing student success in a safe, nurturing environment, and ensuring students have the character and competencies needed for tomorrow's opportunities.

MISSION

Ogden Community Schools will ensure a culture of excellence where every student is engaged, educated and ultimately empowered with the skills necessary to thrive.







Empower

CORE VALUES



) Integrity



Innovation



Community



Curiosity



Respect



Excellence

DISTRICT PRIORITIES

- Amplifying student learning and achievement through meaningful school experiences.
- Cultivating a culture of trust where all stakeholders are engaged because they feel safe, acknowledged, and heard.
- Creating systems of support that prioritize growth for students and staff.
- Optimizing resources to support student and



To become the premiere school in central lowa.



DESIRED DAILY EXPERIENCES



- I feel safe and connected in our school environment.
- I am provided with experiences each day that are authentic and meaningful.
- I am provided with learning experiences by invested adults that prepare me for life.
- I am respected, valued, and my voice is heard.
- I know all vested members are working in partnership towards my future aspirations
- I participate in a learning environment that is purposeful, fun and allows me to explore my passions.
- I am supported by adult advocates who challenge me to become my very best.
- I am affirmed by the contributions I make to my community.



- My child feels safe at school.
- My child and I feel valued, listened to, and supported within a positive culture.
- My child has access to a wide variety of opportunities within the school district and the greater community.
- My child gains the knowledge, competencies, and life skills needed to become a productive citizen.
- My child has access to authentic learning experiences that will prepare them for a successful future.
- I partner with teachers and the school to obtain the information and resources I need to support my child.
- I have genuine 2-way communication with the school district.



- I experience open and honest communication among all staff.
- I am trusted to make informed decisions to support the students I serve.
- I am encouraged to take risks, innovate, and continually develop my professional practices.
- I am part of a highfunctioning team that works toward common goals in a positive and collaborative environment.
- I am heard, respected, supported, and valued.
- I feel fulfilled in my work because I positively impact students and am recognized for my contributions.
- I am provided opportunities for growth and improvement.

District Academics





ISASP RESULTS

2023-24 ISASP Results (% Proficient)						
OCSD Math State Math OCSD ELA State ELA						
5th Grade	94%	56%	80%	60%		
8th Grade	71%	60%	78%	67%		
11th Grade	74%	53%	74%	56%		
All Grade Avg 79% 56% 84% 61%						



ATTENDANCE AND GRADUATION RATE

Student Attendance Rate						
Elementary Middle School High School						
21-22	93.5%	94.0%	92.1%			
22-23	95.0%	94.5%	93.2%			
23-24	95.0%	94.8%	93.1%			
State Avg.	93.40%	92.10%	89.50%			

Graduation Rate (4 Year Cohort)				
2021 95%				
2022 93%				
2023 96%				
2024 100%				



ACT SCORES

ACT Score Over Time (2019-2023)								
	English Math Reading Science Composite							
2019	20.1	21	22.2	21.7	21.4			
2020	22.4	24.1	24.3	22.7	23.6			
2021	24.8	23.2	26	24.6	24.8			
2022	20.4	22.3	24.3	22	22.4			
2023	21.8	22.2	23.1	22.4	22.4			
5 year Ogden avg.	21.9	22.6	24.0	22.7	22.9			
5 year State avg.	20.2	20.4	22.1	21.5	21.5			





OTHER QUICK HITS



The 2024 graduates earned \$1.6 million in scholarships.

New courses offered at Ogden include A.P. US History, A.P. Government, Robotics, Culinary 1, Culinary 2, Child Development, Nutrition and Wellness, and Design.



High school students earned over 785 college credits during the 23/24 school year through concurrent enrollment.



District Athletics



CONFERENCE INFORMATION

Ogden competes in the West Central Activities Conference (WCAC). The WCAC was founded in 1981 and currently has (11) 2A schools in Central lowa as members. Ogden joined the WCAC conference in 2011 making the WCAC one of the most competitive conferences in the state.



	Ogden Athletics Season Summary							
Sport	Season Record	Conference Place	# of All Conference	State Qualifer				
Cheerleading	N/A	N/A	N/A	2 ind.				
Volleyball	10-17	5/11	3	None				
Football	4-5	3/6	12	Team				
Cross Country (G)	14-33	8/11	0	None				
Cross Country (B)	30-25	5/11	1	Team				
Basketball (G)	5-17	11/11	3	None				
Basketball (B)	9-13	9/11	3	None				
Wrestling (G)	5-28	N/A	N/A	1 ind.				
Wrestling (B)	12-11 (Dual)	4/11	N/A	3 ind.				
Track & Field (G)	94-43	3/11	N/A	4 events				
Track & Field (B)	125-87	6/11	N/A	5 events				
Golf (G)	13-18	5/11	0	None				
Golf (B)	13-27	9/11	0	None				
Softball (22/23)	13-21	6/11	5	None				
Baseball (22/23)	19-12	4/11	6	None				



STATE PLACE WINNERS (TOP 8)

Ogden State Place Winners						
Student(s) Name	Sport	Event	Place			
Kolton Munson	Wrestling	126 lbs	3rd			
Samantha Lass	Track	High Jump	3rd			
Taydem Graden	Track	Long Jump	2nd			
Caleb Wisecup, Vandon Roosa, Brady VanSickle, Carson VanSickle	Track	Sprint Medley	4th			
Carson Van Sickle	Track	800 M	1st			



SCHOOL RECORDS

	New School Records					
Student(s) Name	Sport	Record	New Record			
Aubrey Leonard	Softball	Stolen Bases in a Season	3rd			
Samantha Lass	Cross Country	#5 All Time Finishing Time	22:09			
Carson VanSickle	Cross Country	#2 All Time Finishing Time	16:03			
Emma Moorman	Volleyball	Assist in a Career (2020-2023)	908			
Jordyn Crosman	Basketball	Steals in a Single Game	11			
Simon Hickingbottom	Wrestling	Escapes in a Season	46			
Simon Hickingbottom	Wrestling	Escapes in a Career (2020-2024)	112			
Kolton Munson	Wrestling	Takedowns in a Career (2020-2024)	227			
Kolton Munson	Wrestling	Wins in a Career (2020-2024)	158			
Taydem Graden	Track and Field	Long Jump	17'-6.25"			
Carson Van Sickle	Track and Field	800 Meter	1:55.58			
Caleb Wisecup, Vandon Roosa, Quintin Hoskins, Carson Van Sickle	Track and Field	Sprint Medley Relay	1:37.01			
Caleb Wisecup, Vandon Roosa, Brady Van Sickle, Carson Van Sickle	Track and Field	1600 Medley Relay	3:32.50			
Brady Van Sickle, Jude Benbow, Sage Seeger, Carson Van Sickle	Track and Field	4 x 800 Relay	8:09.90			



CENTRAL ACTIV

Fine Arts/Student Organizations





DISTRICT ACTIVITIES

Elementary Activities

Lego League, Bridge Building, Battle of the Books, Band

Student Participation in Atleast One Activity During the 23/24 School Year (%)						
7th	7th 8th 9th 10th 11th					
80% 89% 88% 81% 74%						

Middle School Activities

Football, Volleyball, Cross Country (B) (G),
Basketball (B) (G), Wrestling (B) (G), Track and Field (B) (G), Baseball, Softball, Choir,
Band, FFA, FCCLA, Student Council

High School Activities

Cheerleading, Football, Volleyball, Cross Country (B) (G), Basketball (B) (G), Wrestling (B) (G), Swimming, Track and Field (B) (G), Golf (B) (G), Soccer (B) (G), Baseball, Softball, Robotics, Concert Choir, Chamber Choir, Muscial, Jazz Choir, Show Choir, Marching Band, Concert Band, Jazz Band, Pep Band, Musical Pit, FFA, FCCLA, Speech, Theatre, NHS, Student Council, CMS, Mass Media



FINE ARTS SUCCESS

WCAC Honor Band			
Middle School	High School		
Ella Anderson	Travis Boothroyd		
Ella Dutcher	Trevor Boothroyd		
Lola Friedrichsen	Izzy Reutter		
Glenda Moody	McKenzie Spencer		
Ava Wohlwend	Brady Van Sickle		

Vocal All-State Chorus			
Name	Section		
Owen Bergstrom	Bass I		
Reagan Conley	Alto II		
McKenzie Spencer	Soprano I		
Dakota Tromblay	Alto I		
Jude Klith	Alternate		



All State Speech				
Student Name	Event			
Reagon Conley	Solo Muscial Theater			
Thea Alexander	Poetry			

Under the direction of Mr. Britton, the Ogden High School Jazz Band next line qualified for state this year!





STUDENT ORGANIZATIONS



FFA Nationals:

Riley Lerdal, Ella Pfiffner, Cohl Burdette, Qyra Garrison in Ag Communications

FCCLA Nationals:

Miranda Cook in Foods Innovation



**Jayne Venard and Bailey Dodd were elected State Officers for Iowa FCCLA.

Battle of the Books:

Ogden Elementary won the regional competition this year!



Financials



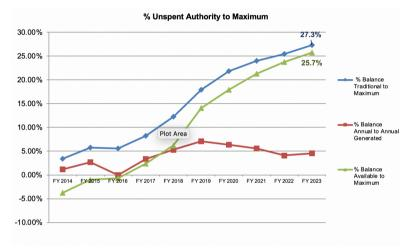
PROPERTY TAX RATE

Historical Property Taxes							
	2020	2021	2022	2023	2024	2025	Change
General Fund	8.8583	8.79402	8.81227	8.26631	7.89607	7.80878	-0.0873
Management Fund	0.7412	0.97874	1.16567	1.2291	1.40802	1.23152	-0.1765
PERL Fund	0.1350	0.1350	0.1350	0.1350	0.1350	0.1350	0.0000
PPEL Fund	1.6700	1.6700	1.6700	1.6700	1.6700	1.6700	0.0000
Debt Service Fund	2.7000	2.46503	2.30429	2.7	2.69755	2.7	0.0025
TOTAL	14.1045	14.04279	14.08723	14.00041	13.80664	13.5453	-0.2613



UNSPENT BALANCE OVER TIME

Iowa School Board Association recommends a UAB ratio range between 5%-15%.



<u>District Facility Improvements</u> <u>During 23/24</u>

- Elementary Carpet Replacement
- Elementary Landscaping
- New Roof Sections
- Sewer Project @ MS/HS



OGDEN ALL DEBT COMBINED

	GO SERIES 2017	GO SERIES 2019	REV. BOND SERIES 2019	REV BOND SERIES 2020 (A & B)
ORIGINAL ISSUANCE	\$9,000,000	\$1,875,000	\$2,155,000	\$2,892,000
PURPOSE	MS Construction/ Elementary Remodel	MS Construction/ Elementary Remodel	Refinanced Series 2011- HS cafeteria remodel	MS/HS Gym
INTEREST RATE	Variable 2.5-3.5%	3%	2.05%	2.5%
PRINCIPAL BALANCE (AS OF 6/30/24)	\$6,655,000	\$1,575,000	\$1,249,000	\$2,172,000
CALL DATE	5/1/2026	5/1/2031	Any date	Not callable
FUNDING SOURCE	Property Taxes	Property Taxes	Sales Tax Revenue	Sales Tax Revenue
MATURITY DATE	5/1/2037	5/1/2039	1/1/2029	1/1/2031

Contact Us





515-275-2894



HR Director: christine.oien@ogden.k12.ia.us



www.ogdenschools.org

Scan the QR Code to watch a video highlighting Ogden Community School District.



Whether you're a current member of our school community or you're considering joining us... know that in our small town,

big dreams come true.


Iowa Code Annual Report Indicators



ADDITIONAL ISASP

23-24 ISASP Results for English/LA Percent Proficient					
All Students Male Female					
4th Grade	93%	95%	91%		
8th Grade	78%	73%	82%		
11th Grade	74%	67%	86%		

23-24 ISASP Results for Math Percent Proficient						
	All Students Male Female					
4th Grade	93%	100%	87%			
8th Grade	71%	63%	79%			
11th Grade	74%	73%	76%			





POST SECONDARY INFORMATION

% of Students Pursuing
Postsecondary
Education/Training

75%

<u>% of High School Graduates with</u> ACT of 22 or above

**20 Seniors took the ACT exam





DROP OUT RATE AND CORE PROGRAM

of Students Grade 7-12 Considered Dropouts
0 students

% of High School Graduates who completed a Core Program 0.5% of graduating class (n=3)